

Shield Hygienic protection glass



A smile connects. Shield protects.

dormakaba SHIELD Hygienic protection glass partitions offer a clean look, while promoting physical distance and protecting customers and workers alike from the spread of contagions.

dormakaba's SHIELD hygienic glass partitions provide an excellent solution to create safe barriers on existing counter-tops, reception areas, desks, and fixtures and its clear aesthetics blend in with any furnishings or decor. They offer added protection by physically shielding employees from each other and from consumers.

In many applications, the SHIELD can be a temporary or a permanent fixture and offers several advantages, especially for permanent and public-facing installations. Glass is easy

Separation for your protection

to clean and sanitize making it a more hygienic, less expensive, natural, sustainable and a more permanent alternative to plexiglass acrylic types of dividers.

Glass has an excellent service life. The smooth surface resists contamination and can easily endure high-frequency cleaning with most cleaning agents without discoloration or surface degradation. Glass is also more resistant to scratches than acrylic or plexiglass resulting in minimal long-term replacement needs.

SHIELD is available in multiple styles and designs that connect glass elements to each other, or to existing surfaces such as a countertop.

Selection

MANET fittings are manufactured of stainless steel. For other aluminum anodized models you can choose from available finishes to best match your interior decor.

Assembly

SHIELD partitions can be permanent or temporary and are assembled and installed quickly.

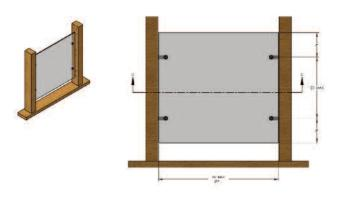
Cleaning & Maintenance

SHIELD partitions are easy to clean and maintain. It can endure high-frequency repeated cleaning using soap and water as well as a host of cleaning and disinfecting agents – all without surface degradation or discoloration.

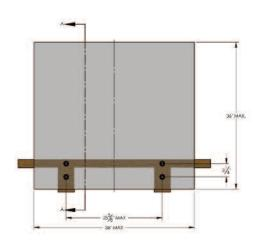
Specification & Pricing

Part #	Part Description	Glass	Quantity	Length	Finish*
MANET (Ty 935.100	pe 1) MANET Glass Connector	3/8" - 1/2"	4	N/A	700 Satin Stainless Steel
935.101	MANET Glass Connector	3/8" - 1/2"	4	N/A	700 Satin Stainless Steel
MANET (Ty 935.102	MANET Single	3/8"	3	N/A	700 Satin Stainless Steel
935.103	Point Fixing MANET Single Point Fixing	1/2"	3	N/A	700 Satin Stainless Steel
PT Fitting 935.200 935.200	PT90 PT90	3/8" - 1/2" 3/8" - 1/2"	4 4	N/A N/A	101 Clear Anodized 700 Satin Stainless Steel
Mechanical 935.300	Channel Mechanical Channel Base Mechanical Channel Clamp Mechanical Channel Cover Mechanical Channel End Cap	3/8" 3/8" 3/8" 3/8"	1 8 1 2	3' N/A 6' N/A	000 Mill 000 Mill 101 Clear Anodized 101 Clear Anodized
Mechanical 935.301	Channel Mechanical Channel Base Mechanical Channel Clamp Mechanical Channel Cover Mechanical Channel End Cap	1/2" 1/2"" 1/2"" 1/2"	1 8 1 2	3' N/A 6' N/A	000 Mill 000 Mill 101 Clear Anodized 101 Clear Anodized
Clamp 935.400 935.400	Patch Rail Patch Rail	3/8" - 1/2" 3/8" - 1/2"	2 2	N/A N/A	628 Clear Anodized 711 Black Anodized

MANET Type 1 MANET Type 2







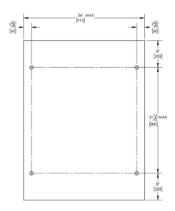
MANET Type 1

A sleek and professional hygienic partition. This is ideal for use in office reception areas, registration counters, concierge or reception areas such as law firms.

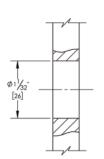
MANET Type 2

Attractive hygienic partition. It is a superb for use in high traffic environments such as government offices or service depots.

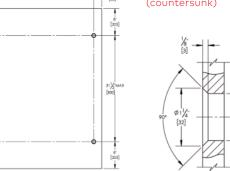
Glass Fabrication



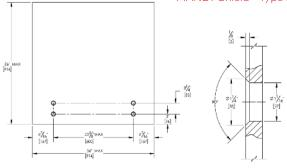
MANET Shield - Type 1 (clamping)

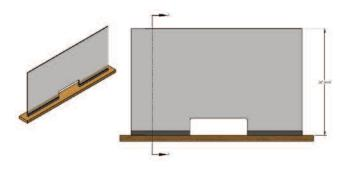


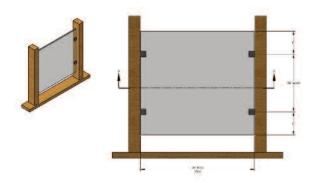
MANET Shield - Type 1 (countersunk)












Mechanical Channel

This is a temporary mounted hygienic partition that is easy to install. It is ideal for retail stores or reception counters

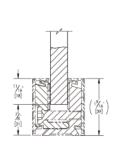
PT90

A dynamic temporary mounted hygienic partition. It is best suited for high-end environments such as hotel registration, concierge or service firm reception.

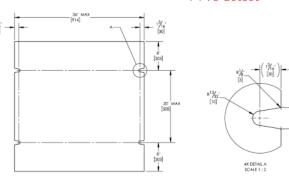
Glass Fabrication



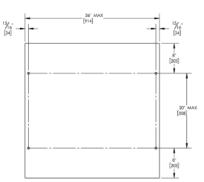
Mechanical Channel

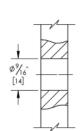


PT 90 Cutout

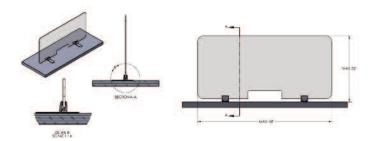


PT 90 Hole





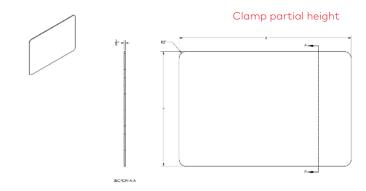
Clamp



Clamp Partial Height

A professional hygienic partition that is easy to assemble and install. This is ideal for quick and simple assembly. It is designed to rest atop a desk or counter in office reception areas, retail countertops, registration counters, or a concierge.

Glass Fabrication



dormakaba USA Inc. 6161 E. 75th Street, Indianapolis, IN 46250 T: 855-365-2407